Attacks

Part I Hacking in C 2020 Thom Wiggers



Based on slides by Peter Schwabe.

Demos:

- printf.c
- buffer.c
- print_buf.c



Recap of last week

Programs are partitioned into different segments

- The code segment .text for program code
- .data and .bss for global and static variables
- These segments are usually found at the low addresses.



Recap of last week (Stack)

Stack stores local function variables

- Starts at high addresses, grows towards lower addresses
- Typically addresses start with 0x7ff on 64-bit Linux.
- Contains return addresses, function arguments, frame pointer
- Stack is automatically managed (via stack pointer), data is gone when function returns
- Stack overflow: exceed the maximum stack size (often via recursion)



Recap of last week (Heap)

Heap for persistent or large data

- char *x = malloc(sizeof(char));
- Resize with realloc()
- Always, always check if the returned pointer is NULL!
- Return used memory with free()
- Programmer managesmanages screws up heap memory
 - Double free()
 - Use-after-free()
 - Memory leaks
 - Pointers that point to free()d memory
 - ...
- Use calloc() to non-lazily allocate zeroed memory.

Notes:

The blue text is clicky.



Program arguments

- Remember that a program is often used with arguments: ./prog bla -foo ...
- These are passed to the main function of your C program.
 int main(int argc, char* argv[]){
- argc contains the number of arguments
- argv is an array of character pointers (equivalent type: char**)
- argv[0] is the name of the program
 - Thus, argc will be at least 1!
- First command line argument will be argv[1].
- Second command line argument will be argv[2].
- .



Overview

Everything is in memory

Breaking stuff with printf

Buffer overflows Heartbleed Ping

Why?
Why does it work
Why do we care

Inserting our own code

Homework
This week
Last week's homework



Table of Contents

Everything is in memory

Breaking stuff with prin

Suffer overflows
Heartbleed

/hy? Why does it work Why do we care

Inserting our own cod

Homework
This week



Von Neumann Architecture

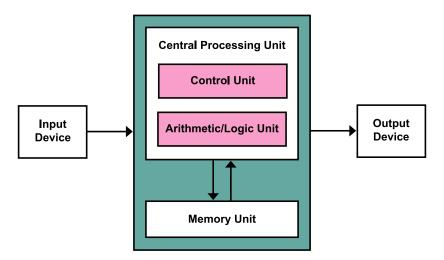


Figure: Von Neumann Architecture

8 iCIS | Digital Security (Kapooht, CC BY-SA 3.0, https://commons.wikimedia.org/w/index.php?curid=25789639) Radboud University



Notes:

The Von Neumann Architecture is the theoretical model behind most, if not all, modern computers. It is easy to see that this model applies to your pc. It is nice and simple, and "cheap" hardware-wise.

Everything is data

- The Von Neumann architecture doesn't treat programs any different from program data!
- This means that the memory unit is shared between the code of the program and whatever the program does in memory.
- Control data such as return addresses are stored in between your program data.
- The memory bookkeeping is not just about the data of your program, but also the program itself.

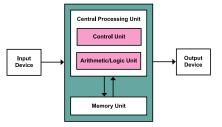


Figure: Von Neumann Architecture

(Kapooht on Wikimedia Commons, CC BY-SA 3.0)

iCIS | Digital Security Radboud University

Notes:

Don't yet mention self-modifying code, that's for the next slide.

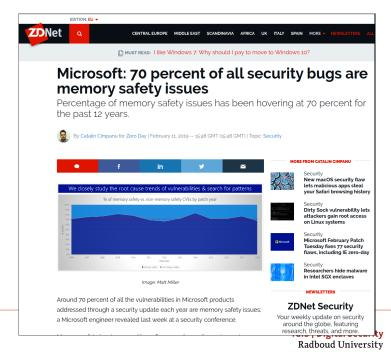
Programs are data

So we now know that programs are controlled by what is in the same memory as the variables that we are reading and writing. . . And C does not check if what we are doing to the memory makes sense. . .





- The foundation of the course is that if we can abuse what's happening when we modify memory in bad ways, we can then redirect the program.
- Sometimes that modifying the flow by overwriting parts of the program is a feature that is desired (and then people call it self-modifying code), but often it's a bug.
- We can even put our own code into memory, code that's not even part of the program, which we will talk about in the next lecture.
- Obviously, there are some protection mechanisms because this is all too silly, but we can turn those off.





- The "dirty sock" Linux vulnerability in the side bar is *not* a memory safety issue. The program was written in Go, a memory-safe language. Instead, they messed up how they parse strings, allowing an attacker to inject "I am root".

 (https://shenaniganslabs.io/2019/02/13/Dirty-Sock.html)
- Article: https://www.zdnet.com/article/ microsoft-70-percent-of-all-security-bugs-are-memory-safety-
- Nice follow-up blog post: https://medium.com/@sgrif/no-the-problem-isnt-bad-coders-ed4347810270.

Things we will be doing at in the next weeks

- Read data from memory that we shouldn't be able to see
- Getting a program to call functions it shouldn't.
- Inject our own code into a program
- Hack into a remote machine

iCIS | Digital Security Radboud University

Notes:

This last part will resemble how you will be graded.

Table of Contents

Breaking stuff with printf



iCIS | Digital Security Radboud University

Recall: printf

If the attacker controls format, they can do a lot of nasty things.

Remember:

```
%d
           Print int as decimal
           Print unsigned int as decimal
           Print int as hexadecimal
%ld
           Print long int as decimal
%hu
           Print short int as unsigned decimal
%р
           Print variable as pointer (void*)
            Print string from char* (ie. characters until we run into
           NULL)
%ONx
           Print as hexadecimal integer such that it's at least N
           characters wide Fill with zeros
%N$x
           Print the Nth argument of printf as hexadecimal integer.
```

iCIS | Digital Security Radboud University

- The %0Nx syntax can be very helpful: %02x will for example make sure that 0xC is printed as 0x0C.
- The length modifiers, used for example as %1d or %hu can be used to print larger or smaller integers: e.g.
 - hh for char integers
 - h for short integers
 - 1 for long integers
 - 11 for long long integers

Having fun with printf

```
What does the following program do wrongly?
// program.c
int main(int argc, char* argv[]) {
    // should have been printf("%s", argv[1]);
    printf(argv[1]);
~$ gcc -Wall -Wextra -Wpedantic -o program program.c
(gcc8 complains **only** about unused variable argc)
~$ ./program hi
hi
```

What happens if we run ./program %x? It will print the second argument of printf, even if it's not there!



So what do we see again?

- So if we run ./printf %p, we will print the value of the second register that would contain an argument.
- If we print ./printf '%7\$p', we will print the first 8 bytes on the stack.
- If we want 8 bytes, zero-padded, without 0x we can use %0161x.
- The addresses are randomized each time, because of ASLR!
 - Turn off ASLR in a shell using setarch -R bash.



16

- The %N\$ syntax starts counting at 1.
- Make sure to escape or properly quote (single quotes) the \$ on the shell!

printf is a powerful debugger

```
#include <stdio.h>
void do_print(char* string)
 { printf(string); }
int main(int argc, char** argv) {
 long bla = OxDEADCODECAFEFOOD;
 do_print(argv[1]);
./printf "$(perl -e 'print "%p "x14')"
```

```
0x7f...
       . . .
bla = 0x...
return address
return address
frame pointer
(local variables)
```

0x7fffffffe4e8 0x7ffffffffe500 0x7fffff7f82578 0x7fffff7f83be0 0x7fffff7f83be0 (nil) 0x7ffffffffe810 0x7ffffffffe400 0x55555555555599 0x7fffffffe4e8 0x255555050 0x7ffffffffe4e0 0xdeadc0decafef00d 0x555555551d0

- Demo time!
- You can see the value of bla clearly in the output of the command on the slide.
- The return address is also in the output. One of the more significant ways to recognise this, is the fact that it doesn't start with 0x7f, like the stack addresses.
- Demo that we can confirm this by using gdb.
 - gdb -q printf.c
 - break do_print
 - run
 - info frame

Turning it into an arbitrary read

- If we can only read up the stack, this bug would not be as powerful as it is
- Typically, the string being input is somewhere on the stack
 - In the same range as where printf is reading its arguments
- Remember the %s format character: it gets the argument, interprets it as a char*, and reads the string at that address.
- If we put an address in the place where printf will read the argument from, we control where printf reads!

Notes:

Demo time again
The 9th argument was the right one.



More on printf

Q: So know we know how to read stuff, but printf only displays things! We can't modify the program if we can only read things!

%n The number of characters written so far is stored into the integer pointed to by the corresponding argument. That argument shall be an int *, or variant whose size matches the (optionally) supplied integer length modifier. man 3 printf



Writing to arbitrary addresses

- Much like the arbitrary read, we can write data to an arbitrary place in memory.
- Again, we need the string being input somewhere up the stack, such that printf can read it.
- Again: %n writes into a int*
- Put an address in the place where printf will read the argument from, and we can control where we write!
- %n writes the number of characters written so far
 - Writing $\pm 2^{47}$ characters to write a 48-bit (Linux, amd64) address is *impractical* (± 16 TiB).
 - Solution: Instead use length modifiers and write in parts: %hn writes 16 bits instead.



First format string exploit

```
Exploit for proftpd 1.2.0pre6
From: tymm () COE MISSOURI EDU (Tymm Twillman)
Date: Mon, 20 Sep 1999 14:31:51 -0500
Tested on Linux with standard RedHat 6.0 install (w/glibc 2.0
compatability), proftpd installed with configure/make/make install...
- ftp to host
- login (anonymous or no)
(this should be all on one line, no spaces)
%u%u%u%u%u%u%u%653300u%n
(replace the X's with the characters with ascii values 0xdc,0x4f,0x07,0x08
consecutively)
https://seclists.org/bugtraq/1999/Sep/328
```



- Ask students to figure out why 653300 + stuff.
- This attack writes zero (because of integer overflow) to some place in memory, where the current user id happens to be stored...

A note on old exploits

- This old exploit was, in many ways a lot easier to do
- Reason: on x86 addresses were 4 bytes exactly
- On AMD64, a user-space address is 6 bytes
- ...But they're stored in 8 bytes
- This means that the top two bytes are 0x0000.
- null bytes terminate strings!
- Exploits using %n are a bit harder to pull off...
 - Overwriting the return address byte-by-byte means you'll need more than one %n and thus more than one address...
 - If you only need to overwrite a single byte, still easy.



Table of Contents

Everything is in memor

Breaking stuff with print

Buffer overflows Heartbleed Ping

Why?
Why does it worl

Inserting our own code

Homework This week



In a more perfect world

```
>>> my_list = [1, 2, 3]
>>> my_list[42]
Traceback (most recent call last):
  File "<stdin>", line 1, in <module>
IndexError: list index out of range
```

Of course, the overhead of checking this and providing sensible errors to programmers is *much too big*.

Remember the last time you spent hours debugging some segmentation error?

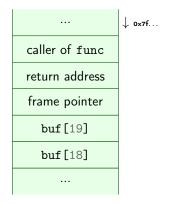
If you ever face a decision to choose a programming language, please think about if you really need C(++) or if you can use a safer language such as Rust (good alternative for C), Go (good with concurrency) or Python (if you can take the performance hit).

iCIS | Digital Security Radboud University

- Example is in Python, because that was just easier.
- https://rust-lang.org
- https://golang.org
- https://python.org
- There are other options, of course: don't feel limited to this list!
 Just make sure that you understand what your chosen environment does and does not offer.

Buffers on the stack

```
void func() {
    char buf[20];
}
Any C programmer quickly learns that reading
buf[20] will happily work, but is outside of buf!
What are we reading when we read buf[20]?
Remember, buf[20] == *(buf+20), so we read
up the stack!
```



- Let's take a look at the memory layout, see where buf is located
- We will read a byte from whatever is *before* buf, because the first element of buf is at the *low* address.
- If we write too many bytes, we can overwrite the stack pointer!



No bounds checking — what could go wrong?

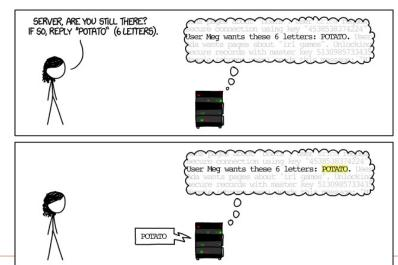
- April 7, 2014, OpenSSL discloses "Heartbleed" bug
- Heartbleed allows remote attacker to read out OpenSSL memory
- Content typically includes cryptographic keys, passwords, etc.
- Bug was in OpenSSL for more than 3 years
- Introduced on December 31, 2010
- First bug with a logo, T-shirts
- Major media coverage
- Initiated major changes in OpenSSL

Underlying problem: Out of bounds array access in OpenSSL





How Heartbleed works








How Heartbleed works







How Heartbleed works







Ping

- ping is a protocol that lets you check if a server is online and what the round-trip latency is.
- Sends an icmp packet to the server, server sends the same thing back.

```
~ $ ping -c2 10.8.0.1
PING 10.8.0.1 (10.8.0.1) 56(84) bytes of data.
64 bytes from 10.8.0.1: icmp_seq=1 ttl=64 time=15.4 ms
64 bytes from 10.8.0.1: icmp_seq=2 ttl=64 time=14.10 ms
```

```
--- 10.8.0.1 ping statistics --- 2 packets transmitted, 2 received, 0% packet loss, time 3ms rtt min/avg/max/mdev = 14.992/15.213/15.435/0.253 ms
```

iCIS | Digital Security Radboud University

Notes:

You can't try this out on the university network, as they block ICMP. I pinged through my VPN, hence the 10.8.x.x address.

Assumptions in IP

- IPv4 packets are limited to a length of 65535 bytes
- IPv4 packets get "chopped" into fragments for transportation through, e.g., Ethernet
- IPv4 header has a fragment offset
- Fragment offset + packet size must not exceed 65535
- But of course, we can forge a larger packet
- Ping of Death (mid 90s)
- Receiving host assembled the fragments into a buffer of size 65535
- Bug present in UNIX, Windows, printers, Mac OS, routers
- With some implementations of ping, crashing a computer was as easy as ping -s 65510 target
- Lessons:
 - Assume anything you get from outside your program is broken, including the specifications
 - Check if fragment offset + packet size < 65536

Notes:

https://en.wikipedia.org/wiki/Ping_of_death



IPv6

- Late 90s, early 2000s: introduction of IPv6.
- You see where this is going...
 - CVE-2013-3183: IPv6 ping of death against Windows Vista SP2, Windows Server 2008 SP2 and R2 SP1, Windows 7 SP1, Windows 8, Windows Server 2012, and Windows RT
 - CVE-2016-1409: IPv6 ping of death against Cisco's IOS, IOS XR, IOS XE, and NX-OS software



Table of Contents

Everything is in memory

Breaking stuff with prin

utter overtlows Heartbleed Ping

Why?
Why does it work
Why do we care

Inserting our own code

Homework
This week



Why does this even work?

- The C specification contains descriptions of how things should behave
 - e.g. i++ gives the value of i and increments it afterwards.
- It also defines that the behaviour of some things is undefined
 - anything may happen for undefined behaviour
 - Undefined behaviour enables some compiler optimizations

 Undefined behavior behavior, upon use of a nonportable or erroneous program construct, ... for which the standard imposes no requirements. Permissible undefined behavior ranges from ignoring the situation completely with unpredictable results, to having demons fly out of your nose."

 John F. Woods, comp. std. c, 1992-2-25.



Notes:

Undefined behaviour probably makes the lives of the people who build compilers easier – but is that worth it compared to the number of hours lost to debugging weird issues?

Examples of undefined behaviour

```
Division by zero x / 0
Modifying between sequence points i = i+++1;
Null pointer dereferencing char *i = NULL; *i
Use of unitialized variables char x; printf("%c", x);
Indexing out of bounds char x[20]; x[21]
Signed integer overflow Compilers may assume that x will never be
          smaller than INT_MAX and remove the if block, but
          func(1) will probably return a large negative number.
          #include timits.h>
          void func(unsigned int foo) {
              int x = INT_MAX;
              x += foo;
              // probably removed:
              if (x < INT_MAX) bar();
              return value;
```



Never trust (user) input

- Unfortunately, we usually have to expose our software to those people who will always find ways to break it: users.
- Users will not respect your assumptions when you write your program.
- A lot of software is exposed to over 4.5 billion users through the internet
- User input may arrive into your program in many different ways
 - Keyboard input
 - Network packets
 - Files
 - Database content
 - The file name of your program: argv[0]



Figure: PEBKAC



Notes:

```
Remember when your mom installed all those toolbars?

printf-filename.c:

#include <stdio.h>
int main(int argc, char* argv[]) {
    printf(argv[0]);
}

gcc -o "%x" printf-filename.c
./%x
./dfb03e78
```

image: https://successfulsoftware.net/2010/11/21/
problem-exists-between-keyboard-and-chair/
Internet stats: https://www.internetworldstats.com/stats.htm

How do we fix this?

- Use memory-safe languages
- If you have to use an unsafe language:
 - Turn on every warning you can.
 - ► -Wall
 - ► -Wextra
 - ► -Wpedantic
 - ► -Wformat -Wformat-security
 - ► -Weverything (Clang only)
 - Compile with run-time sanitizers:
 - ► -fsanitizer=address
 - -fsanitizer=undefined
 - Test with dynamic analysis tools like Valgrind
 - Check out static analysis tools that analyze at compile-time.

- -Weverything will probably complain about more than what is reasonable.
 - It also only works with the Clang compiler, not with gcc.
- Clang gives better warnings in general, consider using it if you can get away with it. Unfortunately, it's not installed on the computers of the university.
- Clang also has -Wformat-security enabled by default!
- More information about sanitizers: https://github.com/google/sanitizers/

Table of Contents

Everything is in memor

Breaking stuff with prin

Heartbleed

Vhy? Why does it work Why do we care

Inserting our own code

Homework
This week



Inspecting a buffer with printf

```
void func(char* string) {
   char buf[20];
   for (int i = 0; i < 20; i++)
       buf[i] = 'A' + i;
   printf(string); // our debugger
}
int main(int argc, char* argv[]) {
   func(argv[1]);
}</pre>
```

```
↓ 0×7f...
 return address
 frame pointer
buf[19] = 'T'
buf [18] = 'S'
      . . .
buf[0] = 'A'
```

- **Demo** again how we can use printf to figure out what's going on again.
- We will extend this to become a buffer overflow attack with the found address.



man gets

```
GETS(3)
                               Linux Programmer's Manual
                                                                                  GETS(3)
NAME
      gets - get a string from standard input (DEPRECATED)
SYNOPSIS
       #include <stdio.h>
       char *gets(char *s):
DESCRIPTION
      Never use this function.
       gets() reads a line from stdin into the buffer pointed to by s until either a termi-
      nating newline or EOF, which it replaces with a null byte ('\0'). No check for buf-
      fer overrun is performed (see BUGS below).
BUGS
      Never use gets(). Because it is impossible to tell without knowing the data in
       advance how many characters gets() will read, and because gets() will continue to
       store characters past the end of the buffer, it is extremely dangerous to use. It
      has been used to break computer security. Use fgets() instead.
```



Overflowing a buffer

```
void func() {
    char *result;
    char buf[100];
    printf("Enter your name: ");
    result = gets(buf);
   printf(result); // our debugger
int main(int argc, char* argv[]) {
    func();
./buffer-vuln.c:6: warning: the 'gets'
function is dangerous and should not be
used.
```

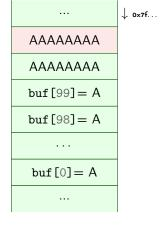
```
0x7f...
return address
frame pointer
  buf [99]
  buf [98]
     . . .
   buf [0]
```



- **Demo** buffer-vuln.c
 - Show how we can control the return address
 - Nice example is to overwrite it with itself to show that this works
- Make sure to run this with ASLR off: run setarch \$(uname -m) -R!

Taking control of the return address

So what if we feed this program 'A'x116?





Taking control of the return address

So what if we feed this program $'A'x108^1+"\xDE\xOD\xDC\xAD\xOB"?$

↓ 0×7f...

Note the endianness!

AAAAAAA

OxOBADCODE

buf[99] = A

buf[98] = A

. . .

buf[0] = A

1) actual values for the offset will vary with alignment, sizes of buffers and other local variables.



Table of Contents

Everything is in memor.

Breaking stuff with prin

Heartbleed
Ping

/hy? Why does it work

Inserting our own cod

Homework
This week
Last week's homework



This week's homework

- Simple buffer overflow to corrupt memory
- Find a vulnerability using gdb and exploit it
 - Use the links and follow a gdb tutorial!
- Redirect a program to call a function that it shouldn't have called.



Hint about last week's homework

For the magic_function.c exercise:

- Draw some pictures about what's going on on the stack when you call magic_function()
- Make sure that the compiler doesn't remove unused variables!
 - For example, print the result to make it 'used'
 - You could try to mark a buffer as volatile volatile char bla[1000];



Crashes

- Exercise 2 (malloc) shouldn't crash.
- Exercise 4 does crash: it's leaking memory

